

**Special Advertising Section** 



#### Dear Doctor,

*Review of Optometry* is pleased to offer you this preview of many exciting new products now available in the ophthalmic marketplace. Here, you'll learn about innovative new medications, diagnostic instruments, corrective lens options, in-office laboratory equipment and many other products. There are two ways to obtain more information on a particular product:

- 1. Go to www.reviewofoptometry.com, click Supplements, Product Guide digital edition, and then follow the prompts.
- 2. Circle the corresponding number on the enclosed reader service card for each product of interest. Fill in your name and address, and return the postage-paid card to us. Educational materials will be sent directly to you by the individual companies. Thank you for your interest and support!



Requesting product information is now fast and easy! Go to www.reviewofoptometry.com, click Supplements, Product Guide digital edition and follow the prompts to request product information.

#### pg. 1



#### THE PROFESSIONAL'S CHOICE

#### + Suitable for every patient

- + No corneal disruption
- + Consistent & accurate measurement
- + No drops, air, or calibration





call 888.422.7313 email info@icare-usa.com visit www.icarecentervue.com

#### 24-HOUR AT HOME TONOMETRY

+ Easy to use

circle No. 6

HOME

- + Remote diurnal IOP curve
- + Long term monitoring
- + Alert notifications



call 888.422.7313 email info@icare-usa.com visit www.icarecentervue.com

#### 200 DEGREES OF TONOMETRY

- + Supine, elevated & seated
- + No drops, air, or calibration
- + Consistent & accurate measurement
- Single or multiple measurements per button press

# Circle No. 7

#### call 888.422.7313 email info@icare-usa.com visit www.icarecentervue.com

#### AUTOMATED TRUECOLOR RETINAL IMAGING

TrueColor confocal imaging
Fast image acquisition
Ultra-high resolution
No dilation (2.5mm pupil size)



call 888.422.7313 email info@icare-usa.com visit www.icarecentervue.com

#### ULTRA HIGH RESOLUTION RETINAL IMAGING

+ Wide-field view

- + TrueColor
- + Ultra-high resolution
- + Fluorescein angiography video & imaging

Circle No. 9

## eidon



call 888.422.7313 email info@icare-usa.com visit www.icarecentervue.com

#### FUNDUS AUTOMATED PERIMETRY

- More reliable visual field
- Destring a sting I
- + Real-time retinal

tracking

- + No trial lens required
- TrueColor confocal retinal imaging

# Circle No. 10

## compass



call 888.422.7313 email info@icare-usa.com visit www.icarecentervue.com



# **PICTOR** Prestige

INTRODUCING

#### Image Anyone. Anywhere.

- Powerful small pupil capability allows imaging through pupils ~ 3 mm
- Get a full day of Imaging on just one charge
- Onboard Image Quality Analysis ensures you never retake an image
- Easy-to-Use Interface reduces the learning curve
- · Lifetime access to the Prestige Studio offers functionality such as filters, montaging, and report generation

#### **VOLK**

(800) 345-8655 | volk@volk.com | volk.com

#### **INFLAMMADRY**



## InflammaDry<sup>®</sup>

InflammaDry is the first rapid, in-office CLIA-waived test that detects elevated levels of MMP-9, an inflammatory marker that is consistently elevated in tears of patients with dry eye disease. InflammaDry is easily performed in 4 simple steps, minimally invasive, requires no special equipment, and accurately identifies patients with dry eye allowing for optimal treatment methods.



Circle No. 13

Quidel (800) 874-1517 www.quideleyehealth.com

#### QUICKVUE ADENOVIRAL CONJUNCTIVITIS TEST



## QuickVue

Adenoviral conjunctivitis TEST

QuickVue Adenoviral conjunctivitis Test is the only rapid, in-office CLIA-waived test that detects all known serotypes of adenoviral conjunctivitis (pink eye). QuickVue is easy to perform in 4 simple steps, minimally invasive, requires no special equipment, and allows for proper diagnosis to help stop the spread of infection.



Circle No. 15

Quidel 
(800) 874-1517 www.quideleyehealth.com

#### HDR-9000 DIGITAL REFRACTOR

#### Full feature, top-of-the-line digital refractor

The HDR-9000 exam package makes results easier to interpret for the examiner and patient.

#### Features include:

- Wi-Fi Wireless Communication
- Built-in printer
- Able to integrate with
  - diagnostic devices
- Silent, fast, and flexible body
- Dual and Jackson cross-cylinder lens

#### Circle No. 12



TECHNOLOGIES

Coburn Technologies, Inc. ▲ (800) 262-8761 www.CoburnTechnologies.com

#### **HRK-9000A AUTO REF/KERATOMETER**

#### Multi-diagnostic device, full auto refraction

Full spectrum of patient testing; Meibomian Gland Analysis, Tear Film Break-up Time, Subjective VA Glare Test, and more.

Additional features:

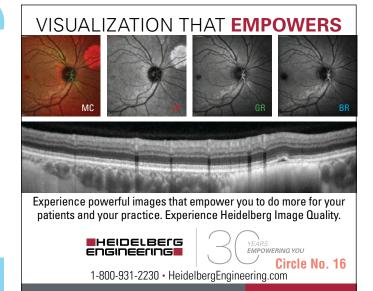
- Wavefront technology
- Wi-Fi Wireless Communication
- Contrast sensitivity, glare test
- Anterior segment pictures, export to PC Peripheral keratometry measurement
- IOL Mode
- Contact lens fitting guide
- Tablet to PC control, swiveling touch screen
- Auto-cutting printer

#### Circle No. 14



COBURN TECHNOLOGIES

Coburn Technologies, Inc. ▲ (800) 262-8761 www.CoburnTechnologies.com





## Circle No. 17 Phoroptor<sup>®</sup> VRx

#### **Digital Refraction System**

#### A premium digital refraction experience at a safe distance.

Featuring the thinnest, most compact design, incredibly fast lens exchanges, motorized prisms, split cylinder lenses, and ultra-quiet operation, Phoroptor® VRx sets new standards in refraction. The ergonomic keypad features a multi-function control knob with unmatched feel and versatility, while the intuitive touchscreen interface has all the pre-programmed and programmable tests you'll need.

Phoroptor VRx provides a premium digital refraction experience at a safe distance, now from across the room or across the Internet, Phoroptor VRx is the only system that connects to all major brands of pretest devices and EMR platforms.

Designed and assembled in the USA

## Ocular Response Analyzer<sup>®</sup>G3

**Corneal Hysteresis:** Measure Beyond Pressure.

Provide a more confident glaucoma risk assessment and a more personalized

Ocular Response Analyzer® is the only device that measures Corneal Hysteresis, a superior predictor of glaucoma progression. Corneal Hysteresis has consistently shown to be a more powerful predictor of, and strongly associated with, glaucoma progression, more so than key risk factors such as IOP and CCT.

Designed and assembled in the USA

Circle No. 19

treatment approach.

## Tono-Pen<sup>®</sup> Handheld Tonometers

#### Reichert® Tono-Pen® has been the trusted choice of clinicians for over 30 years.

Tono-Pen® helps to provide essential care while keeping your patients and staff protected. Tono-Pen AVIA® applanation tonometer now with Quick-Tap® Measurement Mode is ready-touse, calibration-free, and accurate - with more confidence in fewer measurements.

Tono-Pen is less sensitive to corneal centration, ensuring fast and accurate IOP measurements with minimal training


Protect your Tono-Pen and patients with genuine, FDA cleared Reichert®

Ocu-Film® + Tip Covers.

Designed and assembled in the USA

#### Circle No. 21





reichert.com • 888-849-8955

# Réichert







## Circle No. 18 ClearChart<sup>®</sup> 4

## **Digital Acuity Systems**

#### Pixel-perfect and purpose-built.

The family of ClearChart® Digital Acuity Systems are elegant, all-in-one, simple-to-use, and uniquely designed to meet all of your acuity testing needs with a wide selection of optotypes, and other special test charts.

The ClearChart family all feature a 24 inch, high resolution, LED backlit display that are lightweight, cool running and long-lasting. The ClearChart® 4X Enhanced Digital Acuity System, and the ClearChart® 4P Polarized Digital Acuity System are now available with LEA SYMBOLS® and LEA NUMBERS®. The intuitive user interface provides the best user experience of any digital acuity chart.

Designed and assembled in the USA

## Reichert<sup>®</sup> 7CR Non-Contact Tonometer

#### A better pressure measurement with Corneal Response Technology®.

In 1972, Reichert® invented the non-contact tonometer (NCT), and continues to innovate tonometry with the clinically advanced and easy-to-use Reichert® 7CR.

Using patented Corneal Response Technology® which takes corneal biomechanics into account, Reichert 7CR provides Corneal Compensated IOP (IOPcc), a better pressure measurement.

Designed and assembled in the USA



**METEK** Passionate About Eye Care!





Réicher **METEK** Passionate About Eye Care! reichert.com • 888-849-8955

Circle No. 20



## Tono-Pen® Tip Covers

Protect your Tono-Pen® Handheld Tonometer and your patients.

Genuine blue Reichert® Ocu-Film®+ Tip Covers protect your Tono-Pen® Tonometers from dust and fluids. and help protect patients from the risk of cross contamination. Ocu-Film+ Tip Covers are single-use, sanitized, and easy-to-apply. Ocu-Film+ Tip Covers are FDA cleared and the only Reichert® approved tip covers for usewith Tono-Pen Tonometers. Ocu-Film+ Tip Covers are available individually packaged in boxes of 150 or bulk packs of 600.

Circle No. 22





Test, Intl, LLC EA SYMBOLS and LEA NUMBERS are registered trademarks of LEA





## CA-800 CORNEAL ANALYZER

Accurate, Full Examination of the Anterior Corneal Surface

- I-Map viewer software for PC
- Tear film breakup time
- Meibomian gland imaging



Topcon Healthcare (800) 223-1130

#### Circle No. 24 **FTOPCON** Healthcare

## Circle No. 25 **Alleviate With** ZERVIATE



ZERVIATE<sup>™</sup> delivers the proven power of cetirizine, now targeted to the eyes! Formulated with Hydrella, Zerviate is indicated for the treatment of ocular itching associated with allergic conjunctivitis.

Visit MyZerviate.com for more information.



eyevance.com

#### **NEUROLENS, INC.**

Neurolens is the maker of the first and only spectacle lenses that provide patients relief from the discomfort of eye misalignment caused by today's increased near vision demands. Circle No. 27

With nearly 65% of U.S. adults suffering painful symptoms when using digital devices, reading or doing detail work,

the addressable market and practice opportunity are significant.

Neurolenses are proven effective in relieving the painful symptoms of eye misalignment.

• 93% of patients (n = 360) have responded

neurolens<sup>®</sup> positively to wearing Neurolenses after purchasing.

Neurolens partners only with independent eye care professionals.

Visit us at www.neurolenses.com

Neurolens, Inc. 949-339-5157 www.neurolenses.com

#### **One Step Ahead in Conventional** and Premium IOL Calculation

ALADDIN BIOMETER / TOPOGRAPHER

- Combined comprehensive biometry and topography
- Latest IOL calculation formulas onboard
- Enhanced cybersecurity

Topcon Healthcare (800) 223-1130 newsgram.topconmedical.com/aladdintl



Circle No. 26 **FTOPCON** Healthcare

#### **SL-D701** DIGITAL SLIT LAMP

#### **Excellence in Optics and Enhanced Versatility**

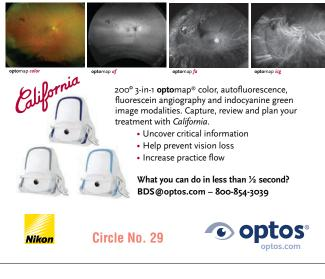
- Excellence in optics and enhanced versatility
- Bright and homogeneous LED illumination
- Digital ready for photo and video Incorporated
- Meibography capability\*



## Circle No. 28 **CTOPCON** Healthcare



## Optos is Ultra-widefield Retinal Imaging



#### Are you ready for the only integrated UWF and swept-source OCT that can be guided to the far periphery?

Silverstone is the most powerful tool yet for examining the retina. The only ultra-widefield retinal imaging device with integrated, UWF-guided swept-source OCT, Silverstone produces a 200° singlecapture optomap® image in less than ½ second and enables guided OCT scanning across the retina and into the far periphery.

- Detailed examination of the retina-vitreous to sclera
- Pathology detection and management from macula through far periophery

Circle No. 31

 23 mm OCT scan and 1050 nm OCT light source for deeper tissue penetration for clear, detailed choroidal imaging

Nikon



image with superior, central, and inferior line scans

Put Silverstone in your practice BDS@optos.com – 800-854-3039





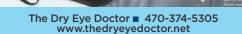
#### WASHABLE ANTIBACTERIAL FACEMASK WITH REPLACEABLE FILTER

Reusable, washable, 99.99% antibacterial, facemask with 95% filtration offering 7 layers of protection. Our disposable filters will last 40 hours (the thinking was 5 days a week 8 hours a day).

The Facemask includes 5 filters.

\$19.95

Circle No. 30



#### 1 COMPANY. 11 PRODUCTS. COUNTLESS HELPED.

EyePromise® offers eye health nutrition options for macular health, dry eye, diabetic eye health, athletic performance, and screen time. Add vegetarian and vegan options, and virtually every patient is covered. Our custom programs and expert support ensure we fit seamlessly into your practice.

Find out how at eyepromise.com/partner or call 314-529-8200.



EyePromise 🔺 (314) 529-8200 www.eyepromise.com







pg. 7



#### **DEBMED PRODUCTS**

Debmed hand hygiene products are formulated to achieve the highest levels of clinical effectiveness, kill a broad spectrum of micro-organisms, and are kind to both user and environment. Mild enough to be used in high frequency healthcare environments and allow staff to follow best practices and increase hand hygiene compliance.

Shop your favorite Debmed products at Ophthalmics, Inc.



Ophthalmics, Inc.

Circle No. 41

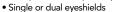
Ophthalmics, Inc. A 833-568-4016 www.shophthalmics.com

#### POST-CATARACT AND POST-REFRACTIVE KITS BY TECFEN

Post-Cataract and Post-Refractive kits by Tecfen simplify the process of providing your patients with the post operative items needed to heal after surgery. Our kits are customizable to your needs.

Choose from:

- Sunglasses
- Transpore or micropore tape



• Nylon zipper bag or plastic drawstring bag

• Sterile eye pads

2

Find all of your post-operative kit needs at Ophthalmics, Inc.

Ophthalmics, Inc.



Circle No. 43

Ophthalmics, Inc. ▲ 833-568-4016 www.shophthalmics.com

## TECFEN MEDICAL PERSONAL PROTECTIVE EQUIPMENT

Introducing Tecfen Medical Personal Protective Equipment (PPE)

Featured Item: Professional Face Shields, Offered in Three Styles (Standard and XS styles shown)

Complete Fluid Protection for Face and Eyes

Latex Free

Anti-Fog Coating

Tecfen Medical manufactures Precision Ophthalmic Products®, including Ophthalmic Surgical Disposables, Post Operative Products, and Personal Protective Equipment.

Available at Ophthalmics, Inc.







Ophthalmics, Inc. A 833-568-4016 www.shophthalmics.com

#### ASTREEA® PEDAL HAND SANITIZER DISPENSER

Developed in a European aerospace factory, the Astreea® pedal hand sanitizer dispenser meets the highest engineering and quality standards.

- Medical grade stainless steel
- Pedal operated to reduce contamination
- Universal reservoir uses your preferred liquid or gel hand sanitizer
- Reservoir window to quickly check sanitizer level
- No batteries, assembly, or installation required
- Aesthetically enhance any office or practice



Ophthalmics, Inc. astreea

Circle No. 42

Ophthalmics, Inc. ▲ 833-568-4016 www.shophthalmics.com

#### **BOTANIF SANITIZER**

BOTANif sanitizer utilizes 80% ethyl alcohol as the active ingredient that has been denatured, diluted with distilled and filtered water, then enhanced with glycerol and hydrogen peroxide that elevates the anti-microbial action of the product. Our ingredients are not shrouded in secrecy. We have natural products, recommended by professionals for professionals.



Ophthalmics, Inc. MADENUSA 011010 Ophthalmics, Inc. ▲ 833-568-4016 www.shophthalmics.com

#### **TECFEN MEDICAL PRE-LOADED PUNCTUM PLUGS**

Introducing Tecfen Medical Pre-Loaded Punctum Plugs

Long-term occlusion therapy to treat symptoms associated with dry eye disease

Easy insertion and predictable placement

Tecfen Medical manufactures Precision Ophthalmic Products®, including Ophthalmic Surgical Disposables, Post Operative Products, and Personal Protective Equipment.

Available at Ophthalmics, Inc.





Ophthalmics, Inc. ▲ 833-568-4016 www.shophthalmics.com

## **OPHTHALMIC Product** Guide

## MARKET LEADING INDIRECTS

#### Circle No. 47



- Interchangeable LED or xenon
- Lightweight Slimline lithium
- Wide range of filters & apertures
- Exclusive to Vantage Plus:
  - Intelligent Optics
  - HiMag<sup>™</sup> lens: additional 1.6x magnification allows for superb stereoscopic images

A Halma co

## Keeler

Contact us for pricing & more information 800.523.5620 // 610.353.4350 // KEELERUSA.COM

## **EASY-TO-USE PLATFORM**

– 4SIGHT<sup>®</sup> ·

- Combines A-Scan<sup>®</sup>, UBM<sup>®</sup> B-Scan<sup>®</sup>, and Pachymeter<sup>®</sup> into one platform
- Easy data transfer between modalities, including DICOM<sup>™</sup>, for higher patient throughput
- Unsurpassed accuracy and image quality Circle No. 49

Keeler

Contact us for pricing & more information 800.523.5620 // 610.353.4350 // KEELERUSA.COM

A Halma



## THE HD ANALYZER

#### A standard for cataract, refractive, & dry eye assessment

1. Choose the best surgery & outcome for your patient using objective OSI.

2. Assess dry eye & meibomian gland imaging using objective OSI.



Contact us for pricing & more information 800.523.5620 // 610.353.4350 // KEELERUSA.COM

#### THE BEST OF **BOTH WORLDS** AccuPen<sup>®</sup>: Portable handheld tonometer Micro strain gauge provides precise IOP measurements with minimal calibration needed ... 00 PachPen<sup>®</sup>: Portable handheld pachymeter Circle No.50 · 65 MHz sampling rate ensures precise measurements · Digital signal analysis eliminates the need for calibration and only measures when properly aligned Keeler 800.523.5620 // 610.353.4350 // KEELERUSA.COM

## **PORTABLE SLIT LAMPS**

#### PSL Classic (left):

- Keeler Optics
- 10x // 16x magnification
- Docking station and direct inline charging

#### PSL One (right):

- Keeler Optics
- 10x magnification

Keeler

 Direct inline charging Circle No. 52





#### FORESEEHOME AMD MONITORING PROGRAM



The Bruder Hygienic Eyelid Care Kit makes it easier than ever to maintain wellness and manage dry eye disease.

**Circle No.55** 

To learn more, call **888-827-8337** or visit **www.bruder.com/video-kit** 

## IBEX WIRELESS INDIRECT

Break through the limitations of wired examinations.

Smart engineering, stunning tissue clarity and dual-lithium rechargeable batteries enable you



to stay unplugged all day, every day -even for weeks without charging!

#### Circle No. 57

Only \$1,895 www.ibexeye.com A Trevi Technology 614-754-7175

#### **ZEISS PRE-TEST SUITE**

Provides reliable measurements for profound consultation and a high-level of patient care.

- Wavefront aberrometer/topographer
- Autorefractor/keratometer
- Non contact tonometer
- Hand held retinal camera
- Wavefront lensmeter



ZEISS

A DI KN

ZEISS

#### Circle No. 54

Carl Zeiss Vision Inc. A 1-800-358-8258 www.zeiss.com/equipment

#### **ZEISS EXAM LANES**

Offer complete solutions for subjective refraction and world class optics

- Refractors digital and manual
- Acuity systems
- Chairs and stands
- Slit Lamps tower and integrated
- Tonometers

ruder

Better. By Desian

#### Circle No. 56



Carl Zeiss Vision Inc. ▲ 1-800-358-8258 www.zeiss.com/equipment

#### **ZEISS DIGITAL FITTING AND CONSULTATION**

#### **ZEISS VISUFIT 1000**

- 3D centration quickly and precisely, nine cameras with 45 million points of reference.
- Fixation target for vergence control.
- Pupil center or reflex targeting.

#### Circle No. 58



Carl Zeiss Vision Inc. ▲ 1-800-358-8258 www.zeiss.com/equipment



#### BQ 900<sup>®</sup> LED Slit Lamp Fully integrated imaging solution

Choose the BQ 900 LED for advanced microscopy. The BQ 900 is powered by a longlasting LED diode that offers exceptional detail and depth of field. It is the ultimate slit lamp due to its flexible modular design. The IM 900 imaging module offers a fully integrated imaging solution with unique features and technology. Other optional accessories include Teaching Scope, Inclined Eyepieces, Yellow Filter, Stereo Variator, and Beam Splitter.



800.787.5426

haag-streit-usa.com

Circle No. 59



## Reliance FX-920®

The standard for chair design

The FX-920 sets the standard for design while retaining the core value of all Reliance products - rugged durability. All surfaces of the chair are designed to support a patient's entire weight. Ergonomic full power tilt is efficient for the practitioner and comfortable for the patient. A full complement of controls is available on both sides of the chair, while the detached dual footswitch adds flexibility.



Circle No. 61

RELIANCE INTERNATIONAL

## Octopus 600®

Early diagnosis and standard white-on-white perimetry in one device

The Octopus 600, with EyeSuite Progression Platform, extends Haag-Streit's product range of visual field analyzers, combining the Pulsar method for early glaucoma detection and standard White/White perimetry for long term follow-up in one compact and standalone device. Unique fixation control for blinking, pupil position, darting and forehead contact, yields more reliable results, and with our Tendency Oriented Perimetry (TOP strategy), thresholds are performed in 2 ½ minutes.



Circle No. 63



800.787.5426 haag-streit-usa.com

## BI 900<sup>®</sup> LED Slit Lamp

Simplified operation meets high reliability.

Equipped with an improved version of the BM 900 microscope, an enhanced illumination system and traditional highprecision mechanics, the BI 900 is the ideal successor to the BM 900. The BI 900 slit lamp combines simplicity and reliability in a modern system which offers integrated digital imaging as an option.

#### Circle No. 60

HAAG-STREIT



800.787.5426 haag-streit-usa.com

## LENSTAR® APS Optical Biometer

Advanced biometry– better outcomes

The LENSTAR LS 900 with Automated Positioning is all you need for faster, more efficient biometry. Its easy mechanical tracking minimizes user delay and error, delivering more reliable results and a more comfortable patient experience. The dual zone keratometry with 32 measurement points provide precise K values, essential for planning toric lens implantation. With its integrated Olsen and Barrett formulas, as well as exclusive availability of the Hill-RBF Method 2.0 for IOL calculation, the LENSTAR provides the user with the best possible IOL prediction.

Circle No. 62



800.787.5426 haag-streit-usa.com

#### Octopus 900<sup>®</sup> Versatility PLUS connectivity!

The Octopus 900, with EyeSuite Progression Platform, is the most versatile perimeter available. The Octopus 900 features more options for reliable testing, including: static White/White, Blue/Yellow, Red/ White, Flicker, Low Vision and computer-assisted true Goldmann Kinetic, TOP Strategy for thresholds in 2-1/2 minutes and our unique fixation control. EyeSuite, the industry's most advanced software for progression analysis, includes the first perimetric analysis to combine structure and function with real-time interactive access to all perimetric data with easy networking and free viewing stations.





Circle No. 64

800.787.5426 haag-streit-usa.com

pg. 11

## **OPHTHALMIC** Product Guide

## NuLids

Doctor directed, at-home dry eye relief

Circle No. 65

Dry eye relief ... in the blink of an eye The doctor prescribed at-home treatment for dry eye

Effectively treats Evaporative Dry Eye by stimulating and rejuvenating the Meibomian Glands back to a healthier state.

Creates an additional revenue stream for the practice without impacting overhead costs or disrupting other in-office treatments



## 🔊 NuSight Medical

For more information contact: NuSightMedical.com or (833) 368-5437

#### LACRIVERA - VERAPLUG™ FLEXFIT™

The **FlexFit™** Punctal Occluder by Lacrivera offers a fresh approach in bringing greater value to your dry eye practice. The FlexFit nose technology, designed to collapse when inserted, allows for simple sizing, easy insertion, superior retention and excellent patient comfort. Offered in 4 sizes (XS, S, M, L), the FlexFit is available in sterile preloaded and nonsterile bulk packages. For more information on the VeraPlug FlexFit and Lacrivera's dry eye line visit Lacrivera.com. Lacrivera is a division of Stephens Instruments.

> DEXYCU (dexamethasone intraocular

suspension) 9%



#### Circle No. 66

LACRIVERA A 855-857-0518 www.Lacrivera.com



# Circle No. 68 Order DEXYCU today. MDC Code: 71879-001-01 Unique Permanent J-Code: J1095 Learn more at DEXYCU.com

#### Circle No. 69

## TOBRADEX<sup>®</sup> ST TURN ON RELIEF!



Built on the trusted tobramycin/dexamethasone combination, enhanced with XanGen<sup>™</sup> suspension technology, TOBRADEX<sup>®</sup> ST delivers rapid relief from symptoms of blepharitis and blepheroconjunctivitis.

Visit MyTobradexST.com for more information.



eyevance.com

## FIND YOUR WAY FORWARD

Find opportunity in change. AdaptDx Pro™ guided by Theia™ helps make it possible.

See how you can change the future for your patients and practice at **DxAMDnow.com** 

maculogix.com/adaptdx





(maculogix

